

# **International Day of Families** May 15

Global ThemesImages and Perception

## **Overview and Purpose**

This lesson is designed to teach children about the International Day of Families and the specific right of children highlighted by this UN Day; families are responsible for helping children learn about their rights and for ensuring that their rights are protected. (CRC Article 5)

# Background Information for Teachers

International Day of Families un.org/esa/socdev/family/IDF.html

## Grades

K – 3

## Materials

Book entitled *The Family Book* by Todd Parr Families Protect Rights worksheet (printable copy attached) The Family Booklet (printable copy attached) Colouring supplies: felt pens, crayons, pastels, pencil crayons Scissors Stapler

## **Activity One**

- Introduce May 15<sup>th</sup> as International Day of Families; a UN day celebrated around the world. This day has special significance because children's health, education and overall development depend on the support the family provides (taken from UNICEF publication 2010).
- In a pre-reading discussion ask: What is a family? What roles are there in a family? Why do we need families?
- Turn to the dedication page in *The Family Book*; read the dedication to the students. Ask what they think the dedication means. Can the students think of a time when their family has encouraged them to do something that they really wanted to do, even if they didn't all agree?
- Read aloud from the book entitled *The Family Book* by Todd Parr.
- Discuss the right of every child to have their rights protected by their families in relation to the book (CRC Article 5). Brainstorm (using the template as a guide) some of the rights that the children's families protect. Discuss how families help to protect their rights. Explain what "protecting" a right means.
- Using the Families Protect Rights worksheet, have the students select one of the rights listed by the class. Have the students draw a picture showing how their family helps them to have this right met. Students can also print a sentence to explain their picture.



## **Activity Two**

- Copy the booklets for the students. Assemble the booklets according to page numbers and staple, or have the students cut and assemble. Give each student a Family Booklet. Have the students design a cover for their booklet.
- Have the students complete the sentence, "Some families are..." on each page.
- Ask the students to illustrate the booklet using bright colours like Todd Parr does in his art.
- If possible, plan a buddy-reading time and have the students read their booklets to students from another class.

#### Extension

Have the students complete a family portrait (see printable worksheet attached).

#### **Additional Resources**

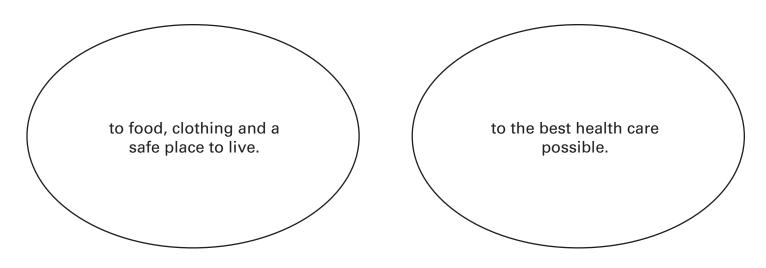
Picture book suitable for early primary students entitled *I Love You Through and Through* by Bernadette Rossetti Shustak



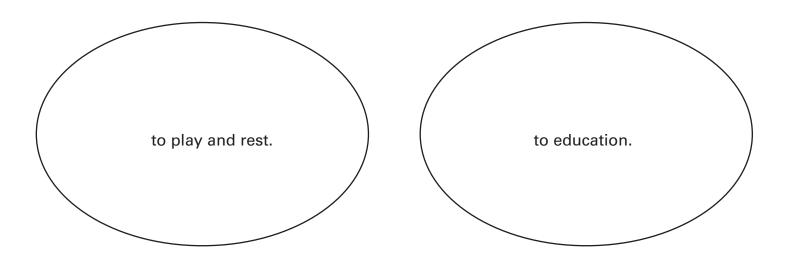


**Families Protect Rights Worksheet** 

Protecting Rights ...




Families help to protect our rights ...







# **International Day of Families**



My family helps to protect my right:



# **International Day of Families**

# **Family Portrait**

This is my family. My family is special because:

# unicef canada global classroom

Some families have	The Family Book
Some families live	BY:
Some families like to	Dedicated to:
My family is special because	Some families are